Fund Factsneet **Reksa Dana KISI Money Market Fund**

As Of 31 May 2023 Effective Date : 05 November 2019 Effective Statement Number : S-1414/PM.21/2019 Inception Date : 12 December 2019 Currency : IDR NAV/Unit · 1185.07 Total NAV : 949,738,771,116 Min. Subscription Limit : IDR 100.000.-Number of Units Offered : 10.000.000.000 Units Valuation Frequency Daily Fees Subscription : None Redemption : None Switching : None MI fee : Maximum 0,5% Custodian : Maximum 0,25% p.a Custodian Bank : DBS : IDN000419603 ISIN Code

About PT KISI Asset Management

Established in 2019, PT KISI Asset Management is a registered asset management firm supervised by Indonesia's Financial Services Authority (Otoritas Jasa Keuangan). As of July 23, 2019, PT KISI Asset Management is in possession of an OJK license with the letter number KEP-50/D.04/2019. PT KISI Asset Management is superintended by a professional management and investment team whose experiences average above 15 years in the Indonesian capital market.

Investment Objective

The KISI Money Market Fund is designed to generate attractive investment returns with high liquidity by maintaining the initial investment value through placements in money market instruments and/or Rupiah-based debt securities with maturities of less than 1 (one) year.

 Investment Policy

 Money Market
 :

 Portfolio Allocation
 :

 Bonds
 :

 Money Market
 :

| Top Instruments Holding | | | | | | | |
|----------------------------|------|-----------------------|------|--|--|--|--|
| Allo Bank | 6.5% | Bank Sulut | 7.9% | | | | |
| Bank BJB Syariah | 6.3% | Bank Woori Saudara | 5.3% | | | | |
| Bank KB Bukopin Syariah | 8.5% | ORI017 | 3.2% | | | | |
| Bank Riau | 8.4% | PIDL02A23* | 4.2% | | | | |
| Bank Sulselbar | 5.8% | PRTL03ACN2** | 3.7% | | | | |

* Based on Alphabet ical order (*Pindo Deli Pulp & Paper), (**Profesional Telekomunikasi Ind)

| | | | (| | | | | | |
|-------|-------|-------|-------|-------|--------|-------|--------|--|--|
| YTD | 1 Mo | 3 Mos | 6 Mos | 1 Yr | 3 Yrs | 5 Yrs | SI* | | |
| 1.94% | 0.42% | 1.17% | 2.30% | 4.27% | 15.30% | - | 18.51% | | |
| 1.30% | 0.28% | 0.80% | 1.56% | 2.92% | 9.95% | - | 12.28% | | |

Risk of Decrease in Investment Value

Conditions

Main Risk Factors

Risk of Liquidity

Risk of Decreasing Net Asset Value per unit

Risk of Dissolution and Liquidation

Risk of Regulatory Changes **Risk Clasification**



· Risk of Deteriorating Economic and Political

Risk Description

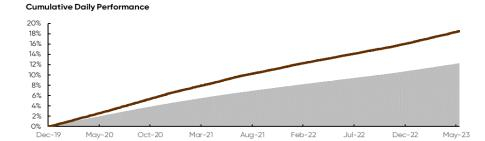
The KISI Money Market Fund has a conservative risk profile, suitable for short term investing with low risk.

Benefits

Professionally Managed, Economic Scale, Investment Value Growth, Investment Diversification and Low Initial Investment.

Custodian Bank Profile

Custodian activities at DBSI are supported by human resources with more than 5-10 years experience in the banking industry and capital markets. In terms of carrying out operational activities to settle Custodian customer transactions, DBSI is supported by a system that uses the latest technology and always makes improvements to be able to compete in meeting customer expectations for a flexible system, along with market trends and product complexity.

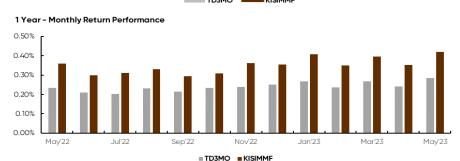


0.57%

0.26%

Nov '20

Feb '22



Access the prospectus for more complete information via the website www.kisi-am.co.id

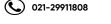
A letter or proof of confirmation of the purchase, sale and transfer of an Investment Fund is a legal proof of ownership of an Investment Fund issued and sent by the Custodian Bank. Mutual Fund ownership information can be viewed through the facility https://akses.ksei.co.id/

DISCLAIMER:

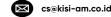
Investment through Mutual Funds includes risks including possible loss of investment of Mutual Fund unit holders due to fluctuations in mutual fund NAV. Prospective investors must read and understand the Mutual Fund prospectus before deciding to invest through Mutual Funds. Past performance does not reflect future performance. Mutual funds are capital market products and not banking products, and are not guaranteed by the Deposit Insurance Corporation. The Mutual Fund securities selling agent is not responsible for all claims and risks related to the management of the Investment Fund portfolio. PT KISI Asset Management is registered and supervised by the Financial Services Authority, and every product offering is carried out by officers who have been registered and supervised by the Financial Services Authority (OJK). Confirmation of ownership of an Investment

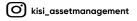
PT KISI Asset Management

Equity Tower 9th Floor, SCBD Lot. 9 Jl. Jend. Sudirman Kav. 52-53 Jakarta Selatan 12190











KISIAssetManagement In PT K

In PT KISI Asset Management

 Image: Money Market Fund
 1.94%
 0.42

 *Benchmark
 1.30%
 0.28

 s: Ava TD 3Mo
 3
 3

100%

48.61%

51.39%

Performance YTD 1 KISI Money Market 10/% 0

*Notes: Avg TD 3Mo Best Performance

Worst Performance

true友riend **KISI** Asset Management

Money Market Mutual Fund